



Acclimate[™] Series Modulating Gas Furnaces

80% & UP TO 98% AFUE MODELS






Luxaire[®] Acclimate[®] Series Modulating Gas Furnaces

Finally, heating performance that hits your comfort level

Bedtime, morning time, family time, party time – your comfort level naturally changes throughout the day. That's why Luxaire invented the Acclimate[™] modulating gas furnace to match your comfort level more closely by varying the heating rate continuously and precisely.



Infinite comfort levels



Don't adjust your lifestyle to different temperature levels. Instead, enjoy a comfortable temperature that matches your level of living. That's the idea behind the Luxaire[®] Acclimate[™] modulating gas furnace. Traditional furnaces run at one or two heating

stages. But the firing rate of our Acclimate[™] furnaces continuously modulates at .50 or .65% increments to save fuel by matching your comfort levels more exactly. See the adjacent page for further details on modulating furnace technology.

Improved performance costs less



These days, energy costs and environmental issues concern everyone. As the ultimate Luxaire[®] gas furnace design, Acclimate[™] modulating units can reduce energy costs nearly 40% compared to furnaces that are

20 years old. And, with up to a 98%⁺ Annual Fuel Utilization Efficiency (AFUE) rating on our high-efficiency models, not only are they ENERGY STAR^{*} qualified, they are some of the most energy-efficient furnaces you can buy!

Greater care for your indoor air



Variable-speed models feature an ECM fan motor option which circulates air for longer periods at a fraction of the cost. Longer run

Lawnmower

Washing Machine

ACCLIMATE

One of the

quietest sounds

30 50 70 90 110 dB*

home'

around your

cost. Longer run times mean fewer hot and cold spots

and longer periods of air filtering, resulting in cleaner and more comfortable air. Plus, fewer starts and stops make variable-speed models 24 times less noisy than conventional furnaces.

GeoTrak[™] customizes your performance level

Now you can enjoy custom comfort regardless of whether you live in a dry, temperate or humid climate. That's because we use GeoTrak[™] technology that allows your installer to

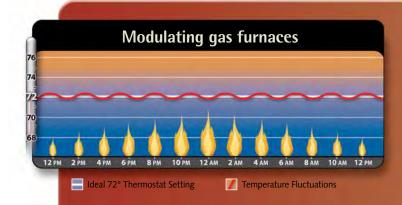


set an operating cycle that works best in a particular climate.



Modulating technology to help you stay in your comfort zone...

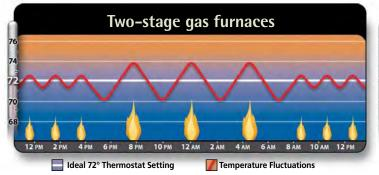
The colder it is outside, the more heat your home loses, creating additional demand on your heating system. Depending on the time of day, and the type of furnace you have, your home can experience drastic temperature fluctuations. Understanding the differences between furnace types will help you make the right choice to stay in your comfort zone.



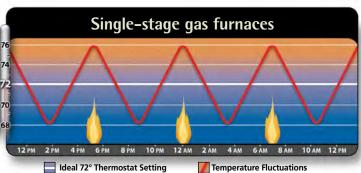
The Luxaire[®] Acclimate[™] modulating gas furnace has been designed to maintain your ideal temperature by modulating heating level in .50 or .65% increments. Comfort is dramatically increased as the furnace adjusts its level of operation up or down to offset the rate at which heat leaves your home.

Packed with great features:

- Precision temperature control
- Better energy efficiency
- Quieter operation



Two-stage gas furnaces offer an intermediate level of performance. Operation varies between first and second stage based on demand. However, indoor temperature levels still fluctuate, relative to your thermostat setting.



Traditional single-stage gas furnaces operate much like a light bulb—either on or off. This can create wide and uncomfortable temperature fluctuations in your home.

Acclimate[™]: part of a total Luxaire[®] comfort system

The Acclimate[™] family of furnaces, heat pumps and air conditioners is designed to deliver the best efficiency, the quietest operation, and the easiest serviceability.

Acclimate[™] air conditioners offer up to 18 SEER energy efficiency. And, with SilentDrive[™] technology and scroll compressors, they're up to 4 times quieter and 60% more efficient than standard models. Acclimate[™] heat pumps are

designed with "Hot Heat" pump technology that provides discharge temperatures that

are warm to the touch. You can count on Luxaire to provide the fans, filters and advanced controls to complete your system. Luxaire^{*} total comfort also includes a full complement of indoor air quality products.



Nominal CFM (x100)	MBH Input (x100)	Width* (inches)	Model	% AFUE			
Acclimate [®] 80% AFUE Furnaces**							
12	60	14-1/2	LPLC060A12MP12C	80			
12	80	17-1/2	LPLC080B12MP12C	80			
16	80	21	LPLC080C16MP12C	80			
16	100	21	LPLC100C16MP12C	80			
20	100	21	LPLC100C20MP12C	80			
20	120	21	LPLC120C20MP12C	80			
*All unite manager 22" high 20 1/2" dags							

*All units measure 33" high, 29-1/2" deep. ** Models available with LoNox.

Nominal CFM (x100)	MBH Input (x100)	Width* (inches)	Model	% AFUE ⁺		
Acclimate [®] 97% AFUE Furnaces						
12	60	17-1/2	LP9C060B12MP12C	97.5		
12	80	17-1/2	LP9C080B12MP12C	97.5		
16	80	21	LP9C080C16MP12C	97.7		
16	100	21	LP9C100C16MP12C	97.7		
20	100	21	LP9C100C20MP12C	97.7		
20	120	24-1/2	LP9C120D20MP12C	98.0		

*All units measure 33" high, 29-1/2" deep.

+ AFUE ratings are preliminary. Consult with your Luxaire® Contractor for official AHRI ratings.



The Acclimate[®] 9.C furnaces meet ENERGY STAR[®] requirements for energy efficiency.



The LP9C model is recognized as the Most Efficient of ENERGY STAR[®] 2013 when used with the Acclimate[®] Residential Communicating Control.







High performance, year in and year out

Luxaire backs every Acclimate[™] system with one of the industry's best limited warranties. Every Acclimate[™] modulating gas furnace is backed with a lifetime limited warranty on the heat exchanger and a 10-year limited warranty on parts¹.



When you purchase any Luxaire® modulating gas furnace with a matching Acclimate[™] Series air conditioner or heat pump, you'll receive our Premium System Warranty program: a lifetime limited heat exchanger and compressor warranty and an additional limited parts warranty².



1. Must be registered online within 90 days of installation—otherwise the lifetime heat exchanger warranty reverts to a 20-year limited warranty and the 10-year parts warranty reverts to a 5-year limited warranty.

2. For lifetime heat exchanger warranty, system must be registered online within 90 days of installation. If not registered within 90 days, the heat exchanger warranty reverts to a 20-year limited warranty.

Your purchase helps support Make-A-Wish[®]

As part of our commitment to the communities we serve.



a portion of your Luxaire^{*} purchase goes to your local Make-A-Wish^{*} chapter. Together we're helping to make wishes come true for kids with life-threatening medical conditions in your community.

Visit our website



Learn how Luxaire[®] products can improve your home comfort at www.luxaire.com. Our website is the perfect place to get acquainted with our wide range of products.



The Luxaire brand of Johnson Controls, Inc. 5005 York Drive, Norman, OK 73069 www.luxaire.com PUBL-6191-E-0713